



Product Highlights

- Equipped with HDMI outputs for 3 displays
- 3 playback modes: zone-type, individual programs, or playlists
- Support 4K HDMI video, YouTube Video, HTML5, CSS3, weather, social media, etc.
- Unlimited Video zones, Image zones, and Ticker zones*
- Support 4 signal output modes: single, clone, extended, and distinct
- Offer flexible task scheduling based on once, daily, weekly, monthly, or yearly timescales
- Allow self-designed template creation either directly on SMP player or on your PC
- Integrate facial recognition technology to deliver personalized content (requiring QNAP QVR Face Tiger)
- Support 2 LAN ports for advanced management & network security

^{*}Depending on your video resolution, codec, bitrates and hardware spec.



Robustie Solution

digital signage applications.

The Robustie Solution brilliantly equips industrial-grade hardware and professional software to provide a professional and robust solution to users with diverse project needs. CAYIN SMP players, the core member of the Robustie solution, are designed to work elcome to Taiwan standalone to play programmed content on displays

Built to Convey Instant and Media-rich Messages

SMP-2310 Digital Signage Player supports a variety of multimedia formats including 4K HDMI video, YouTube Video, HTML5 web page, image, music, and text ticker. The player can stream real-time HD video by connecting to a TV tuner, or other multimedia devices through an external HDMI capture card (sold separately).

while fulfilling the requirements of smaller-scale



The richness of your digital signage networks goes beyond promotional videos, other contents such as news, weather, social media, streaming videos and any partial web page can also be easily adapted to enrich your digital signage presentations.

Ready-to-use Digital Signage Player

SMP-2310 Digital Signage Player, the industrial-grade hardware, is bundled with dedicated digital signage software, SMP-NEO2, as a complete media player for digital sign applications. SMP-2310 and SMP-NEO2 are optimized to work well together. Not only will you enjoy a seamless user experience, but you can also manage the device remotely from your web browser without installing any additional software.



HDMI Video Outputs Widely Broadening Applications

Digital signage player can control 3 screens in both portrait and landscape orientation for most popular or even user-defined resolutions.

4 Signal Output Modes Widely Broadening Applications:

Single Mode: connect to one screen Clone Mode: present identical contents on three screens





Extended Mode:

link two screens together and present contentstretching across three screens Distinct Mode:

present different contents on three screens





Mobile and Place-Based Digital Signage

SMP-2310 Digital Signage Player can integrate with 4G/3G and GPS technology to provide mobile and location-based solutions. Players installed in moving vehicles can playback contents based on both time and location. Administrators can also locate each player on Google Maps and instantly have an idea of the overall connection status of all media players.



Rich Library and Cloud Resources

All necessary raw materials, including multimedia files, fonts, clocks, skins, programs, and playlists, can be accessed easily in the Library to assist you in organizing resources.

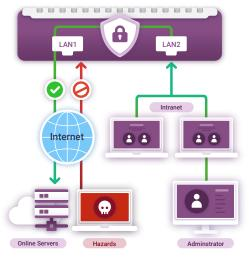
The system allows you to upload your desired fonts and even download the latest templates from CAYIN's Cloud service for free to greatly enrich your content.



Easy-to-Use Template Creation in Two Ways

With SMP-NEO2, SMP-2310 Digital Signage Player provides a web-based Skin Editor so that users can perform a drag-and-drop operation to define the size and the location of each zone directly on SMP players. Through Skin Editor, you can customize the screen resolution to meet your needs, including screen orientation and multi-display setup.





Dual LAN Ports Collaborate with Firewall Strengthen Security

SMP-2310 digital signage player is equipped with two LAN ports. One port can be used to access the Internet with the inbuilt firewall, while the other port can be used to log into SMP's web-based management interface through a local area network. Administrators can not only avoid the hazards from the internet, but also manage SMP players within a secure LAN. This leading design offers a safer and more flexible network planning for large-scale digital signage projects.

3 Playback Modes for All Occasions and Applications

You can divide the screen into several zones, each media assigned with independent schedules and settings. If you simply want to deliver a full-screen presentation as a digital poster, you can create playlists to display different multimedia contents in order.



2 Viewing Modes for Playback Scheduling: Calendar and Timetable

You can insert a one-time event or arrange periodic tasks based on daily, weekly, monthly or yearly timescales. You can assign a date, a time period, or even a day in a specific week of a month (e.g. 2nd Sunday in May).

Location-based scheduling or central scheduling through a CMS server is also available to increase the flexibility.



Flexible Platform for Extended Integration

SMP-2310 Digital Signage Player can be integrated with other external devices to meet requirements from diversified vertical markets.





Facial Detection & Digital Signage



Interactive Digital Signage



Web Technologies & Digital Signage



Retail Digital Signage



Multi Video Output & Video Wall



Live Feed & Digital Signage



Location Based Digital Signage



Smartphone & Digital Signage



Web SDK



Personalized Advertising



Social Media



Weather

Support Intuitive Multi-Touch Gestures

SMP Digital Signage Player support integration with HID compliant touch panels and multi-touch gestures. Users can tap, swipe, pinch or spread one or two fingers to click, change, zoom in or out web pages. Thus, digital signage can interact with customers in a more intuitive way. You may also create your own custom gestures to suit your specific needs and drive customer engagement.







Scroll

Select items

zoom in or out

Switch between contents

Instant Remote Diagnostics and Preliminary Maintenance

Administrators can perform troubleshooting remotely by retrieving log records and monitoring key operational activities, such as system resource usage, CPU temperature, and network topology. To obtain the optimal performance and functionality, users will be prompted to install patches whenever new software updates are available.



If an abnormal situation occurs, SMP-2310 Digital Signage Player is equipped with a self-repair mechanism to restart the system automatically. Administrators can also restore configurations or recover a system immediately when necessary.

CMS-SE Server

With CMS-SE, administrators can manage players in groups, and perform live video streaming, central scheduling, emergency mode, access right management, and content updates of multiple players simultaneously.



System Specifications

System software	SMP-NEO2 v3.0	
Content Creation	Zone type	 Able to use CAYIN Skin Editor to create templates either directly on SMP players or on your PC Display zone: Video zone x 2 (video file/streaming/audio) HTML zone x 3 Image zone x 2 Ticker zone x 2 Clock zone x 1 Background image x 1
	Full-screen	• Use any web-editing tool to create HTML pages with unlimited Video zones, Image zones, and Ticker zones (*Depending on Hardware Spec)
	Playback modes	• 3 options: Skin, Program, and Playlist
Multimedia Playback	Web Pages	 Browser: Firefox Web language: support HTML 5⁽¹⁾, JavaScript and RSS/ATOM Feed Plug-in: CAYIN Media Player (Video and Audio), CAYIN Ticker, CAYIN Image Slideshow Content: show whole or part of HTML, remote URL, weather, social media or integrate with users' network facilities and databases
	Streaming Video	• CAYIN RTB (MPEG4-TS, MPEG2-TS; bit-rate: 1~5 Mbps) • RTSP (codec: H.264; bit-rate: 1~20Mbps) • RTP (MPEG-2, MPEG-4, bit rate: 1~10 Mbps) • HTTP/MMS

⁽¹⁾ The compatibility is based on the built-in Firefox browser.

Multimedia Playback	Video Files	 Format: MPEG (MPG, VOB), AVI (H.264), WMV, MP4 Codec: MPEG-1/2, MPEG-4 ISO, WMV 7/8/9, H.264, H.265(HEVC) Bit-rate: up to 30Mbps (MPEG2, MPEG4, WMV, H.264) for 1080p, 15Mbps (H.264, H.265) for 4K UHD Resolution: up to 4K UHD@30HZ
	Audio Files	Format: WMA, MP3 Codec: MP3, WMA 7/8
	Image Files	• Format: JPEG/GIF/BMP
	Preview	• Playback simulator: image, HTML, remote URL, and ticker (Note: Simulation is for reference only. Actual display may differ.) • File preview: show thumbnails for image and video files
	Face Detection	Software: integrate with QVR Face Tiger 1.0.1.0 or later Layout: show triggered contents in full screen or within a video zone of a skin or program Playback Content: program, playlist, video, image, and HTML/Flash
Schedule	Playback	 Local & central scheduling: edit schedules directly on an SMP player or centrally control multiple players in groups by a CMS server View type: calendar or time table Schedule mode: once, daily, weekly, monthly, yearly, and location Playback type: able to edit scheduled tasks for each zone or as a full-screen display
	Screen, volume & system	• Set schedules to turn on/off the screen, adjust SMP's volume, or restart the system
Content Update	Methods	Online (manually): FTP, Network Shares (Network Neighborhood), SMP's Web Manager Online (automatically): CAYIN CMS server Offline: USB Storage Device
System Settings	Language	 User Interface: Chinese (Traditional), Chinese (Simplified), English, French, German, Italian, Japanese, Polish, Portuguese, Russian, Spanish, Thai Ticker Support: Unicode (UTF-8) compatible languages; able to use default fonts or upload TTF fonts⁽²⁾.

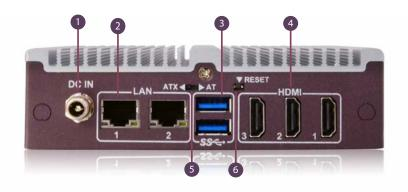
 $^{^{\}rm (2)}$ CAYIN doesn't guarantee that SMP-NEO2 is compatible with all font files.

System Settings	Display	• Screen resolutions: 640x480, 800x600, 1024x768, 1152x864, 1280x720 (720p), 1280x768, 1280x1024, 1360x768, 1366x768,
		1600x900, 1600x1200, 1680x1050, 1920x1080, 1920x1200, 1920x1440, 3840x2160 (30Hz, Single/Clone); up to 4096 pixels for
		one side by User-defined mode
		Portrait Mode: Support 90 and 270 degree display rotation
		• 4 signal output modes: Single, Clone, Extended, Distinct Modes
		Support to detect EDID/DDC parameters
		Support the screensaver function
		Support to incorporate with USB HID compliance touch screen and multi-touch gestures
	Time	Set system time manually or synchronize the clock from an NTP server
	Location	Track SMP's current location by GPS or simply show a static location in Google Maps
	Hardware Monitor	Check CPU temperature and utilization of CPU, system DRAM, and hard drive
		Create log files recording the system status
Remote Diagnostics and Maintenance	Log	Able to purchase SuperReporter 2 to generate advanced playback reports
	System Update	Automatic notification of patch and firmware updates
	Self-repair	Able to restart/shutdown/recover the system and backup/restore configurations remotely.
Network		Support static IP and dynamic IP (DHCP)
	Protocol	• Support HTTP, HTTPS, SMB, ICMP, RTP, RTSP, MMS, SYSLOG, NTP, FTP
		Built-in Firewall Management
Resources	Cloud-based	Provide templates and materials in Library and Online Resources
Web Manager	Recommended browsers	• IE 11 or later, Chrome 71 or later , Firefox 56 or later

Hardware Specifications

CPU	• INTEL® Apollo Lake Quad-Core Processor
Dimension	• 136 (W) x 101 (D) x 38 (H) mm
Weight	• 0.9 Kg
	• 10/100/1000 Mbps Ethernet x 2
Network	• 802.11 b/g/n/ac Wireless controller (optional)
	• 3G/4G Data Network (optional)
Internal Storage	• SSD 30GB (Optional Upgrade: up to 256GB)
External Storage	• Supports up to 4TB
	• HDMI x 3
Video	- HDMI 1 & 2 supports video and audio output
	- HDMI 3 supports video output only
Adi	• Phone Jack (Analog Stereo)
Audio	• HDMI Audio (Digital)
Support Video Streaming	HDMI Capture Card (USB UVC compatible device, Format: MJPG)
Power	• 100~240V AC (with external adaptor)
rowei	• DC 12V, 3A
Others	• RS-232/ 422/ 485 (COM) x 1
Others	• USB 3.0 x 3
Darinharals	• Wall mount bracket x 1
Peripherals	(compatible with VESA 75x75/100x100)
Certificate	• CE, FCC, RoHS, CB, BSMI

^{*} Please refer to online help for more information.



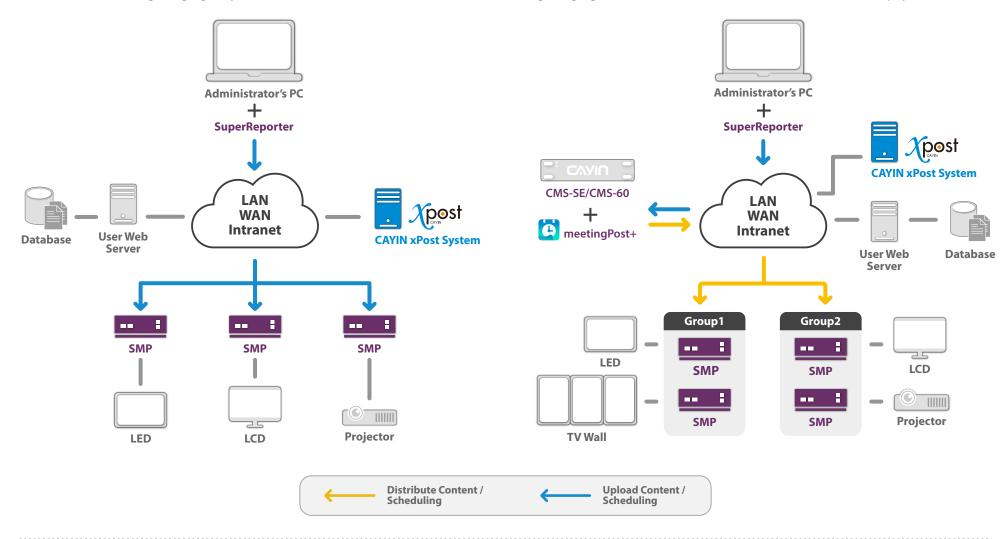


- 1 Power Connector
- ATX / AT Power Switch (function disabled)
- 9 RS-232
- 2 Ethernet LAN x 2
- 6 Reset Button
- 10 Power Indicator LED
- 3 USB 3.0 x 3
- 7 Power Button
- 11 HDD Indicator LED
- 4 HDMI x 3
- 8 Audio-out
- Microphone (function disabled)

System Structure

Networked Standalone Digital Signage Player

Digital Signage Network with Client-Server Structure (CMS server + SMP player)



CAYIN Technology Co., Ltd.

3F., No. 57, Sec. 3, Zhongshan N. Rd., Zhongshan Dist., Taipei City 104, Taiwan TEL: +886-2-25951005 FAX: +886-2-25951050 sales@cayintech.com https://www.cayintech.com



DP2310EN202310